# Installation equipment

miniCON plug connector

# 8595/1-PS1-S-S05-00E Art. No. 286574



### · Simple handling using hot swap technology

- · Versatile application possibilities thanks to modular structure
- · Most extreme operating conditions in hazardous areas
- · Reliable data and signal connections or power supplies
- Simple connection and disconnection thanks to one-handed operation

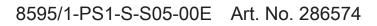
## MY R. STAHL 8595D

R. STAHL's Series 8595/1 explosion-protected miniCON plug connectors with up to eight poles keep you safely connected. The high-quality plastic or stainless steel plug connectors have impressed many customers with their reliability and versatility in application. Their hot swap disconnecting capacity means that intrinsically safe signal supplies and power supplies up to 500 V/16 A can be connected and disconnected reliably and safely without the need for a hot work permit or other hot work authorisation. The miniCON connectors designed for conductor cross-sections of 0.25 mm<sup>2</sup> to 2.5 mm<sup>2</sup> are available for directly connecting electrical lines or for device installation in the device plug and flange socket types of construction. The new plug connectors for hazard-ous areas in Zones 1 and 21 stand out from the competition thanks to their modular structure and logically arranged components, which enable quick, easy mounting. Our patented single-handed operation means that matching plug connectors, which can be defined by the installer using internal coding for up to three applications, can be connected in no time.

## **Technical Data**

### **Explosion Protection**

Scope of validity	European Union (ATEX) IECEx
Application range (zones)	1
	2
	21
	22
IECEx gas certificate	IECEx EPS 20.0035X
IECEx gas explosion protection	Ex db eb IIC T6 / T5 Gb
IECEx gas explosion protection 2	Ex ia IIC T6 Ga
IECEx dust certificate	IECEx EPS 20.0035X
IECEx dust explosion protection	Ex tb IIIC T80 °C / T95 °C Db
IECEx dust explosion protection 2	Ex ia IIIC T80 °C Da
ATEX gas certificate	EPS 20 ATEX 1075 X
ATEX gas explosion protection	ௐ II 2 G Ex db eb IIC T6 / T5 Gb
ATEX gas explosion protection 2	🐼 II 1 G Ex ia IIC T6 Ga
ATEX dust certificate	EPS 20 ATEX 1075 X
ATEX dust explosion protection	
ATEX dust explosion protection 2	ⓑ Ⅱ 1 D Ex ia IIIC T80 °C Da
Certificates	ATEX (EPS), IECEx (EPS)
Declaration of Conformity	ATEX (EUK)



### **Electrical Data**

Protective cap available	Yes
Components	1
Connection type 2	solder
Connection type	crimp
Mounting / Installation	1
Weight	1.25 lb
Weight	567 g
Seal	Silicone
Coding	1-3, arbitrary
Impact strength (IEC 60079)	7 J
Connection thread	M32 x 1.5
Connection cross-section AWG2	AWG24
Connection cross-section AWG	AWG20
Connection cross-section 2	0.25 mm <sup>2</sup>
Connection cross-section	0.5 mm <sup>2</sup>
Contact type	Socket contact
Enclosure material	Stainless steel 1.4404
Base part	Plug
IP degree of protection (IEC 60079)	IP64
Degree of protection (IP) (IEC 60529)	IP66 IP67
Version	Ex e device plug, reverse
Mechanical Data	
Ambient temperature	-76 °F +167 °F
Ambient temperature	-60 °C +75 °C
Ambient Conditions	
Back-up fuse without thermal protection	16 A GL
Back-up fuse with thermal protection	25 A GL
Device Specific Data	
AC frequency range	50 – 60 Hz
No. of poles	7 P + PE / 8 P
Rated operational current for DC 2	16 A
Rated operational current for DC	8 A
Rated operational current for AC	16 A
Rated insulation voltage	690 V
Voltage tolerance	+10%
Rated operational voltage DC	max. 110 V
Rated operational voltage AC	500 V

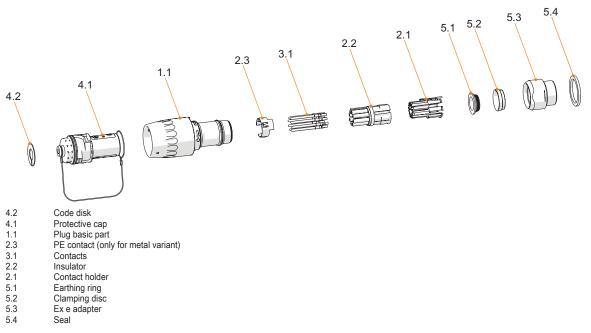


STAHL

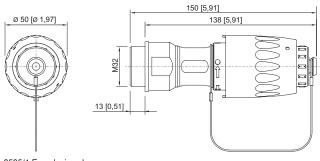
# miniCON plug connector

# 8595/1-PS1-S-S05-00E Art. No. 286574

#### **Technical Drawings – Subject to Alterations**



Dimensional Drawings (All Dimensions in mm [inches]) - Subject to Alterations



8595/1 Ex e device plug

## Accessories

EMC/shielding		Art. No.
00	To create an EMC-compliant connection of braided, shielded or reinforced conductors.	307512
x e flange socket	, reverse	Art. No.
	Enclosure material: Stainless steel 1.4404	286610
	Contact type: Pin contact	
	Connection cross-section: 0.5 mm <sup>2</sup>	
	Number of poles: 7 P + PE/8 P	
	Connection type: Crimping	
Crimping tool		Art. No.
	For all versions with crimp connection of 0.14 to 6 mm <sup>2</sup>	295689



# 8595/1-PS1-S-S05-00E Art. No. 286574

Contact mounts/p	ositioners for rotated industrial contacts	Art. No
	The selection of the contact mount is based on the crimp contacts to be processed.	299586
E	- Exact positioning of the crimp contact during the crimping process	
	- Reliable, reproducible crimping result	
	- Adapted for miniCON contacts	
daptor		Art. No
0	KIT 8595 stainless steel adaptor, M20 x 1.5,	304565
O	for installation in Ex e enclosure	
	KIT 8595 stainless steel adaptor, M25 x 1.5,	304567
	for installation in Ex e enclosure	
	KIT 8595 stainless steel adaptor, M32 x 1.5,	286166
	for installation in Ex e enclosure	
Socket contact		Art. No
	KIT 8595 socket contacts (0.25 to 0.5 mm <sup>2</sup> ), 8 pieces	286151
Code disks		Art. No
	KIT coding plate 8595, four colours, without labelling	289939
000	Customer-specific labelling available on request	
0		
Reducer		Art. No
	CMP-737DR Reducer M32 x 1.5 - M20 x 1.5	281583
	Stainless steel	
	CMP-737DR Reducer M32 x 1.5 - M25 x 1.5	281586
G	Stainless steel	

## **Spare Parts**

o mount the	cable entries in the through holes	Art. No	
	Material: Nickel-plated brass One piece Thread size: M32	110869	
ontact holde	r for socket contact	Art. No	
<b>)</b> ) ()	KIT 8595 socket contact insert + PE	286146	
rotective cap		Art. No	
	KIT 8595 plug protective cap (pin/socket)	286161	
0	Incl. KIT 8595 coding plates, four colours, without labelling		



# 8595/1-PS1-S-S05-00E Art. No. 286574

We reserve the right to make alterations to the technical data, dimensions, weights, designs and products available without notice. The illustrations cannot be considered binding.